EYFS Phase 4 Phonics Morning Starter Activities



To the Teacher

These activities require no preparation, but children will need writing equipment for some activities.

Slides are editable as for some of the activities you may wish to change the wording. For example, depending upon whether parents are involved or children are working independently, if you wish an activity to be a talk activity or you would prefer children to record their answers.



Select an Activity

Menu

High frequency words – went, said, were, it's.

High frequency words – have, there, from, like.

Words that rhyme with jump.

High frequency sentences – when, just, do, out. Writing words – st.

Add consonant clusters to words.

Count the phonemes.

Write the words – gr, gl, br, sp, st, sk, lt

Read the sentence and draw the picture.

Consonant cluster spotter – nk, nd, cr.

Write about the photograph – A girl on a swing.

Writing words – sw and tw.

High frequency words – so, one, little, children.

Sort the words – tr or dr?

Write about the photo – The bench and the tree.

Write a sentence – fr, tr, nd, sp or st

Writing Words – cr, br, sp, bl, gr.

Write about the photograph – Camping in a tent.

Stan and Hank - Words and nonsense words. Writing words – fl and cl.

Help Thelma the Thrush! -Words and nonsense words.

Clem the Clown. Words and nonsense words.

Writing words – st, lp, mp, nk.

Read the sentence and draw the picture.

Read the sentence and draw the picture.

Consonant cluster spotter - sk, st and mp.

Write about the photo – The skunk.

Reading polysyllabic words.

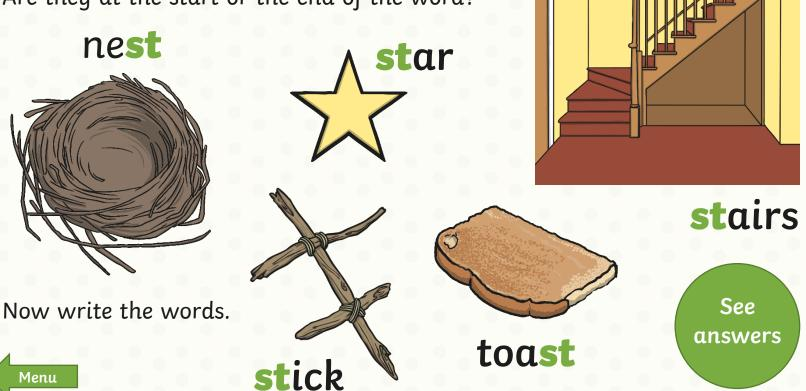
High frequency sentences – help, some, come, what.

These words use st:

Sound talk the words.

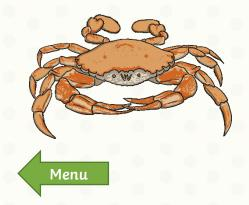
Can you hear the adjacent consonants in each word?

Are they at the start or the end of the word?



Can you spot these consonant clusters in the story?

Frank put his hand into the rock pool and got a crab. He put it in his bucket. Next he got a shrimp. Then there was a big crash! It made Frank blink. He saw a mermaid sitting on a rock. She had a crown on. "Give me back my crab and my shrimp!" said the mermaid. Frank put the crab and the shrimp back in the pool. They sank down onto the sand. The crab and the shrimp crept to a rock. "Thank you," said the mermaid. Frank went home to look in his pond.





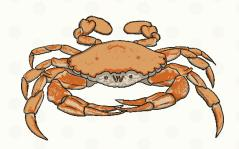
nd

cr

See answers

Can you spot these consonant clusters in the story?

Frank put his hand into the rock pool and got a crab. He put it in his bucket. Next he got a shrimp. Then there was a big crash! It made Frank blink. He saw a mermaid sitting on a rock. She had a crown on. "Give me back my crab and my shrimp!" said the mermaid. Frank put the crab and the shrimp back in the pool. They sank down onto the sand. The crab and the shrimp crept to a rock. "Thank you," said the mermaid. Frank went home to look in his pond.



Write a sentence about this picture:




Menu

Photo courtesy of infomatique (@flickr.com) - granted under creative commons licence - attribution

These words use the adjacent consonants cl or fl:

Say the names of the pictures out loud.

Sound talk the word carefully



Read the sentence and then draw the picture



The green beast has some pink milk and some pondweed in her lunchbox.


Read the words:



Now write some sentences using the words.



Add the consonant clusters to the words:



Write a sentence about this picture:



Write a sentence about one of these pictures:

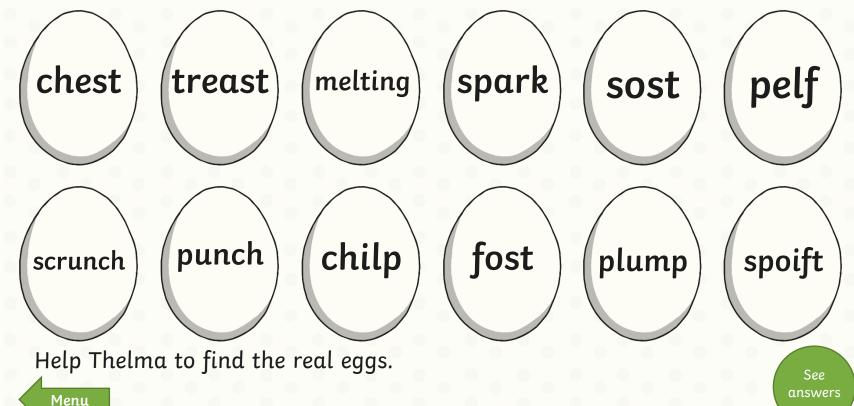


Help Thelma the Thrush!

The real eggs have real words on them.

The fake eggs have made up words on them.





Can you spot the adjacent consonants sk, st, and mp words in this story?

Mark had to make a mask. He went to the shed and put the lamp on. On the bench there was some card.

"I had better start my mask," said Mark.

He put some tusks and a trunk on his mask. It was a big task. He got his flask and had a drink. Then he painted the mask and stuck on some ears.

"It is the best mask," he said. Next, I will make a chimp.

Write some lists of the words:



st



See answers

Can you spot the **sk**, **st**, and **mp** words in this story?

Mark had to make a **mask**. He went to the shed and put the **lamp** on. On the bench there was some card.

"I had better **start** my **mask**," said Mark.

He put some **tusks** and a trunk on his **mask**. It was a big **task**. He got his **flask** and had a drink. Then he painted the mask and **stuck** on some ears.

"It is the best mask," he said. Next, I will make a chimp.

Read the words:



Now write some sentences using the words.



Count the phonemes:

Which words have got 4 phonemes and which words have got 5 phonemes?

Can you sort them out?

clown

stand

roast


clamp

spend

spoon

beast

fresh




These words use the adjacent consonants tw and sw:

Sound talk the words. Listen to the phonemes.



twins

Now write the words.



Write a word using each of these adjacent consonants:

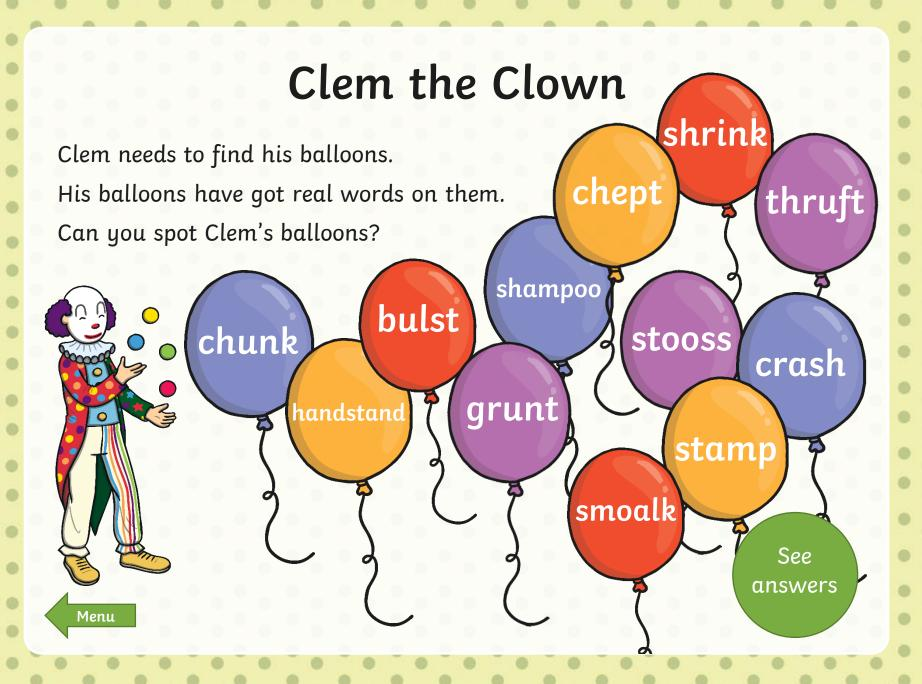
cr





br





Write about the picture.



Menu


Photo courtesy of rikkis_refuge (@flickr.com) - granted under creative commons licence - attribution

How many words can you write that rhyme with **jump**?





Read the words:









Now write some sentences using the words.



Write about the picture.



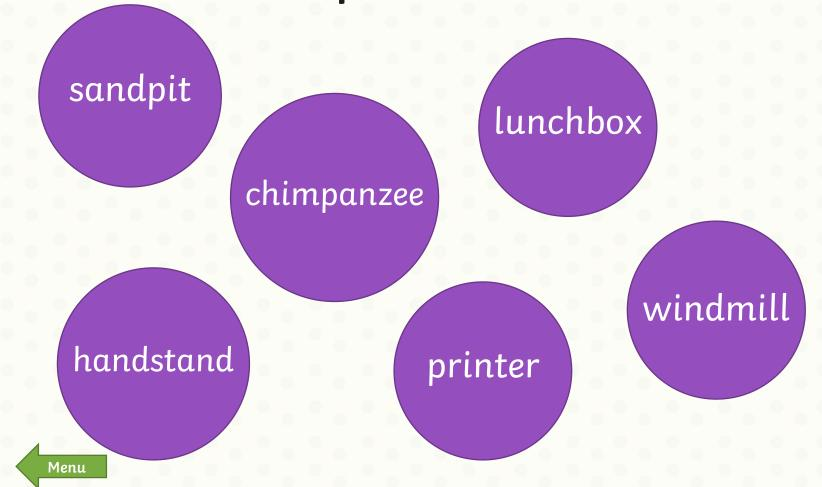
Menu

Photo courtesy of DanLoaTmba (@flickr.com) - granted under creative commons licence - attribution

Write some words that use adjacent consonants **st**, **lp**, **mp** and **nk**.



Read the words and draw the pictures:



Read the words:



Menu

Now write some sentences using the words.

Read the sentence and then draw the picture:



The chimpanzee swings in the tree to get to the fresh green leaf.


tr or dr?

Sort the words out.

Do they use **tr** or **dr**?













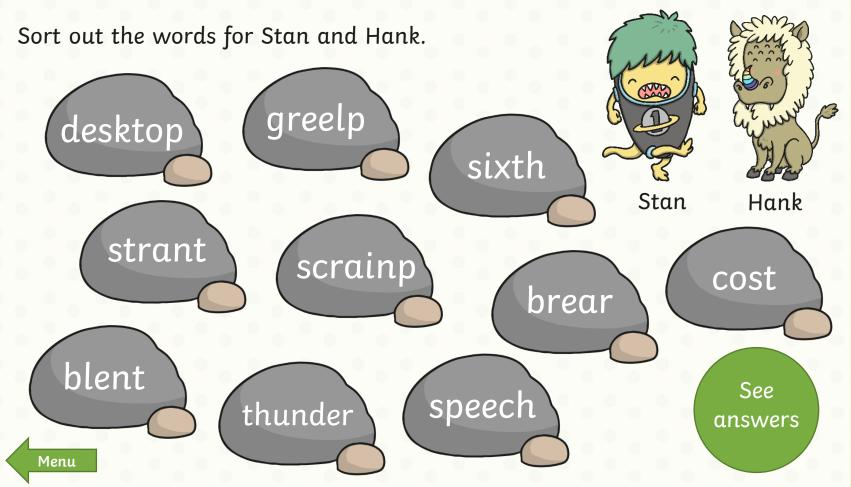
dream



track

See answers

Stan likes to eat real words. Hank likes to eat silly words.




Read the sentence and draw a picture:



The children sat in the starlight near the tent.

Read the words:



Now write some sentences using the words.

